

Mathys ceramics

Experience and competence in bioceramics

Experience and competence

Since the early 1970s, we at Mathys have been active in the research, development and manufacture of bioceramics because we are convinced of their advantages: low abrasion rates, high strength and toughness, low risk of surface roughening, good wettability and biologically inert behaviour, making ceramics a treatment solution not only for young and active patients.

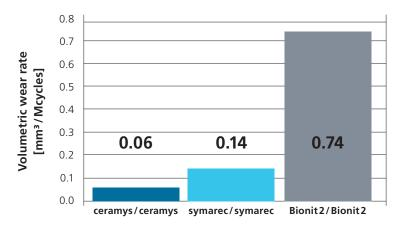
ceramys

The dispersion ceramic – ceramys – is made of a homogeneous dispersion of 20 % alumina and 80 % yttriumoxide stabilized zirconia and contains no other additives. ceramys has high resistance to fracture and good wear properties compared to alumina/alumina and metal/polyethylene pairings. ^{1, 2, 3, 4} The portfolio comprises femoral heads, revision heads and inlays.

ceramys can be combined with the Mathys polyethylenes and all Mathys ceramics.



Wear rates in hip simulator test with microseparation⁴



Advantages of ceramys and symarec

- High fracture resistance 1
- Reduced risk of chipping and surface roughening in case of recurrent luxations⁵
- Low wear rates under microseparation conditions⁴
- Ageing resistant 6

Building on our heritage Moving technology forward Step by step with our clinical partners Towards a goal of preserving mobility **Preservation in motion**

As a Swiss company, Mathys is committed to this guiding principle and pursues a product portfolio with the goal of further developing traditional philosophies with respect to materials or design in order to address existing clinical challenges. This is reflected in our imagery: traditional Swiss activities in conjunction with continuously evolving sporting equipment.

Developed and produced from Mathys

Continuous research and development lead to an ongoing improvement of our existing materials. This is the key to the production of a new ceramics generation: ceramys and symarec.

symarec

The dispersion ceramic – symarec – is made of a homogeneous dispersion of 75 % alumina and 25 % yttriumoxide stabilized zirconia and contains no other additives. Ceramics with similar composition are already on the market since 2002. symarec has high resistance to fracture and good wear properties compared to alumina/alumina and metal/polyethylene pairings. ^{1, 2, 4} The portfolio comprises femoral heads.



symarec can be combined with the Mathys polyethylenes and all Mathys ceramics.

Mathys ceramics - Material characteristics

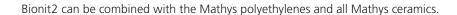
Material characteristics	ceramys	symarec	Bionit2
Al ₂ O ₃ [wt %]	20	75	100
ZrO ₂ [wt %] yttria stabilized	80	25	0
Theor. density [g/cm³]	5.51	4.37	3.99
Average grain size [µm]	0.4	0.8	2.3
Biaxial bending strength [MPa]	≥900	≥700	≥350
Fracture toughness (SEVNB) [MPa√m]	≥7	≥5	≥3

Resistant ceramic materials

Beside all advantages of a ceramic articulation, there is still one concern with ceramic materials: Ceramics are brittle and therefore have a residual risk of fracture. ceramys and symarec reduce this risk, due to the combination of zirconia and alumina. With the correct ceramic handling, ceramys and symarec provide safety against fracture for surgeons and patients.

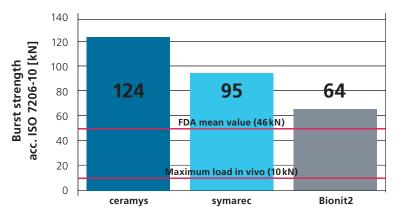
Bionit2

Bionit2 is an experienced, competent and reliable alumina ceramics for joint replacements. The portfolio comprises femoral heads.





Burst strength of Mathys ceramic hip heads (28 L) on titan taper¹



Advantages of Bionit2

- Low risk of particle induced osteolysis and loosening thanks to its hardness and wear properties in hard/soft pairings²
- No allergenic reaction, due to high purity and corrosion resistance⁷
- Good lubrication due to improved wettability, surface quality and sphericity⁸

ceramys Revision Head

Revision surgeries are high demanding situations and a big challenge for the surgeons and the implants. With the ceramys Revisions Heads we offer a solution with minimized invasiveness. ⁹ In case of a cup and/or hip head revision, the surgeon has the option to mount a low-wear ceramic head onto a hip stem remaining in situ.



Available in four sizes S, M, L and XL.

Revision of the hip head and the acetabular component without revision of the well – fixed stem for all Mathys stems with 12/14 cone.

XL heads can also be used for primary treatment in cases where additional neck length is required.

Combination with the Mathys polyethylenes and all Mathys ceramics.



References

- ¹ Data on file at Mathys Ltd Bettlach
- ² Data on file at Mathys Ltd Bettlach
- ³ Halma JJ. et al.: «Edge loading does not increase wear rates of ceramic-on-ceramic and metal-on-polyeth-ylene articulations»; J Biomed Mater Res Part B, 102(8), pp 1627–38, 2014.
- ⁴ Al-Hajjar M., Jennings LM., Begand S., Oberbach T., Delfosse D., Fischer J.: «Wear of novel ceramic-onceramic bearings under adverse and clinically relevant hip simulator conditions»; J. Biomed. Mater Res B: Applied Biomater, 101(8), pp 1456–1462, 2013.
- Oberbach T., Begand S., Glien W., Kadick C.: «Luxation test of different ceramic on ceramic couplings»; Key Engineering Materials Vols. 330–332, pp 1235–1238, 2007.
- ⁶ Begand S., Oberbach T., Glien W.: «ATZ A New Material with a High Potential in Joint Replacement»; Key Engineering Materials Vols. 284–286, pp 983–986, 2005.
- ⁷ Thomas P.: «Allergien durch Implantatwerkstoffe»; Orthopäde, Vol. 32, pp 60–64, 2003.
- Willmann G.: «Improving Bearing Surfaces of Artificial Joints»; Advanced Engineering Materials, 2, No. 3, pp 135–141, 2001.
- ⁹ Ganzer D., Forke L., Irlenbusch U.: «Two-year follow-up of revision total hip arthroplasty using a ceramic revision head with a retained well-fixed femoral component: a case series»; Journal of Medical Case Reports, 8(1), pp 434, 2014.



Australia	Mathys Orthopaedics Pty Ltd
	Lane Cove West, NSW 2066
	Tel: +61 2 9417 9200
	info.au@mathysmedical.com
	•

Austria	Mathys Orthopädie GmbH
Austria	
	2351 Wiener Neudorf
	Tel: +43 2236 860 999
	info.at@mathysmedical.com

Belgium	Mathys Orthopaedics Belux N.VS.A.
	3001 Leuven

3001 Leuven
Tel: +32 16 38 81 20
info.be@mathysmedical.com

France	Mathys Orthopédie S.A.S
	63360 Gerzat
	Tel: +33 4 73 23 95 95
	info fr@mathysmedical.com

Germany	Mathys Orthopädie GmbH
	«Centre of Excellence Sales» Bochum
	4.4000 B. J.

44809 Bochum
Tel: +49 234 588 59 0
sales.de@mathysmedical.com

«Centre	of Excel	lence (Ceramics»	Mörsdorf
076461	A Street Land	C/TI- 25		

07646 Mörsdorf/Thür.
Tel: +49 364 284 94 0
info.de@mathysmedical.com

«Centre of Excellence Production» Hermsdorf

07629 Hermsdorf	
Tel: +49 364 284 94 110	
info.de@mathvsmedical.com	

Italy Mathys Ortopedia S.r.l.

20141 Milan

Tel: +39 02 5354 2305 in fo. it @mathy smedical.com

Mathys KK Japan

Tokyo 108-0075 Tel: +81 3 3474 6900 info.jp@mathysmedical.com

New Zealand Mathys Ltd.

Auckland

Tel: +64 9 478 39 00 info.nz@mathysmedical.com

Netherlands Mathys Orthopaedics B.V.

3001 Leuven Tel: +31 88 1300 500 info.nl@mathysmedical.com

P. R. China Mathys (Shanghai) Medical Device Trading Co., Ltd

Shanghai, 200041 Tel: +86 21 6170 2655 in fo.cn @mathy smedical.com

Switzerland Mathys (Schweiz) GmbH

2544 Bettlach

Tel: +41 32 644 1 458 info@mathysmedical.com

United Kingdom Mathys Orthopaedics Ltd

Alton, Hampshire GU34 2QL Tel: +44 8450 580 938 info.uk@mathysmedical.com

Local Marketing Partners in over 30 countries worldwide...